

1

2

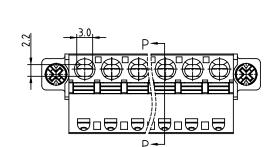
FCIconnect.com

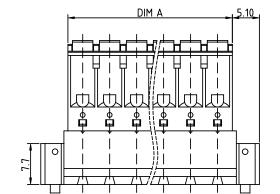
FÇi

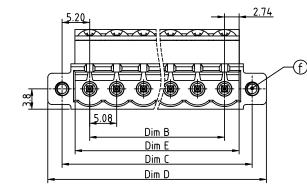
Г

3|





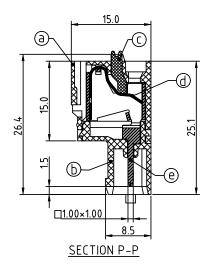




1

imension								
DIM A	N	×5.08+0.5						
DIM B	(N	I-1)×5.08						
DIM C	(N	I-1)×5.08+10.4						
DIM D	Ν	×5.08+10.7						
DIM E	N×5.08+0.4							
=Number of poles								
POLES		Tolerance						
2р-6р		±0.15						
7p-12p		±0.20						
13p-16p		±0.30						
17p-24p		±0.40						

PART NO.: <b>H5 xx 5 0 x 1 00J0 G</b>											
	-	ГТ	Ţ								
•		Color	, RoHS compliant								
Solid block	0	Black (RAL9005)	(lead<4%)								
No. of poles	2	Red (RAL3001/D)	In copper Alloy								
02 2 poles	3	Orange(RAL2011/P	)								
03 3 poles	4	Yellow(RAL1018/A	)								
	5	Green(RAL6018/T)									
24   24 poles	6	Blue (RAL5015/A)									
	8	Grey(RAL7035/D)									
	9	White(RAL1102)									
	С	Green(RAL6018/U)									



2

Material:	
●Item@Top body:Thermoplastic( UL94V-0 )	
●Item⊕Bottom body:Thermoplastic( UL94V-0 )	

- ●Item©Terminal lever:Thermoplastic( UL94V-0 ) Orange (RAL2001/P)
- •Item@Spring clamp:Stainless Steel
- Item@Male contact pin:PhBz ( CuSn )Tin plated
  Item@Flange screw:Steel Zinc plating M2.5 "+/-"combination type

Electrical	cULus
Voltage rating:	300V
Current rating:	10 A
Solid wire(AWG):	12-26
Stranded wire(AWG):	12-26
●Wire strip length:	9-10mm
Withstanding Voltage:	1.6KV
Operating temperature:	-40°C to +115°C
Safety Approval:	c <b>F</b> us

mat'l. code					surface tolerance ASME Y14.5 ASME Y14.5					projection		product family TERMINAL BLOCK											
Itr	ecn	no	dr	date	tolera	nces u	Inless	otherw	herwise specified			ット	1	title	e								
					angl	esui		X.± X.X±															
					X*±	1.		X.XX:	±0.1		sca	le		] M	SPRING CLAMP, PLUGGABLE PLUG MALE CONNECTOR, FLANGE WITH SCREW								
					dr	EVI	N ZH	ONG	051	714			dwg no sheet 1 of 1						size				
					engr	EVI	N ZH	HONG 0517		051714							A4						
					chr	HAN	ANKE FENG			051714							1005						
					appd	Sł	SHI JUN			051714		~		typ	е				CUST	OMER	? Dra	wing	В
she	eet	revi	sion	Α																			
ind	ex	she	et	1																			
						PDS	S: Re	ev :A	3			STA	TU	US:Released Printed: Ju				ul 23	, <b>4</b> 0'	14			

В

form: A4mmXLc

А

А

4