

December 2005

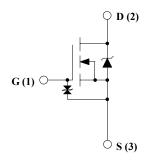
#### **■**Features

- Low on-resistance
- Built-in gate protection diode
- Avalanche energy capability guaranteed


## **■**Applications

- Electric power steering
- High current switching

## **■**Equivalent circuit



## ■Package—TO3P



## Absolute maximum ratings

(Ta=25°C)

Characteristic	Symbol	Rating	Unit
Drain to Source Voltage	VDSS	60	V
Gate to Source Voltage	VGSS	±20	V
Continuous Drain Current	ID	±70A	A
Pulsed Drain Current	ID (pulse) *1	±140A	A
Maximum Power Dissipation	PD	130 (Tc=25°C)	W
Single Pulse Avalanche Energy	EAS *2	468	mJ
Channel Temperature	Tch	150	°C
Storage Temperature	Tstg	-55 to 150	°C

<sup>\*1</sup> PW≤100μs, duty cycle≤1%

Sanken Electric Co.,Ltd.

http://www.sanken-ele.co.jp/en/

<sup>\*2</sup> VDD=20V, L=1mH, ILp=25A, unclamped, RG=50 $\Omega$ . See Fig.1



December 2005

## **Electrical characteristics**

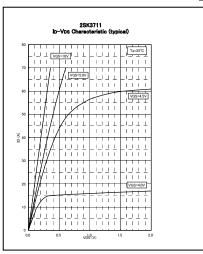
(Ta=25°C)

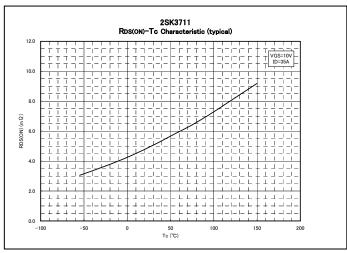
Characteristic	Symbol	Test Conditions	Limits			I Imit
			MIN	TYP	MAX	Unit
Drain to Source breakdown Voltage	V(BR)DSS	ID=100μA,VGS=0V	60			V
Gate to Source Leakage Current	IGSS	VGS=±15V			±10	μА
Drain to Source Leakage Current	IDSS	VDS=60V, VGS=0V			100	μΑ
Gate Threshold Voltage	VTH	VDS=10V, ID=1mA	2.0	3.0	4.0	V
Forward Transconductance	Re(Yfs)	VDS=10V, ID=35A	30	80		S
Static Drain to Source On-Resistance	RDS(ON)	ID=35A, VGS=10V		5.0	6.0	mΩ
Input Capacitance	Ciss	VDS=10V		8000		
Output Capacitance	Coss	VGS=0V		1250		pF
Reverse Transfer Capacitance	Crss	f=1MHz		1000		
Turn-On Delay Time	td(on)	ID=35A, VDD≈20V		110		
Rise Time	tr	RL=0.57Ω,		100		
Turn-Off Delay Time	td(off)	VGS=10V Rg=22Ω Refer to Fig. 2		440		ns ns
Fall Time	tf			160		
Source-Drain Diode Forward Voltage	VSD	ISD=50A,VGS=0V		0.9	1.5	V
Source-Drain Diode Recovery Time	trr	ISD=25A, di/dt=50A/μs		100		ns

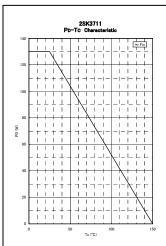


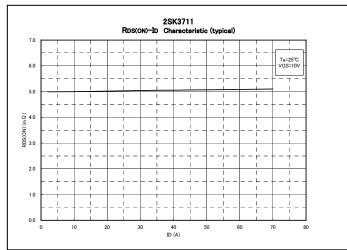
December 2005

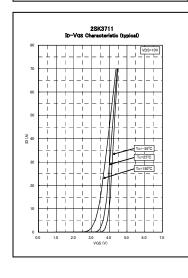
## Characteristic Curves (Tc=25°C)

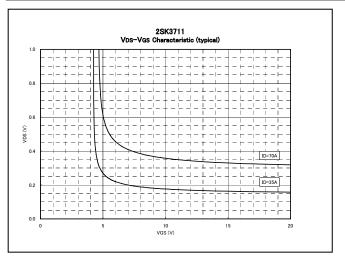








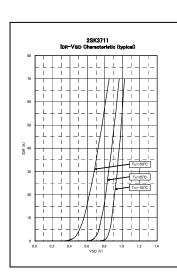


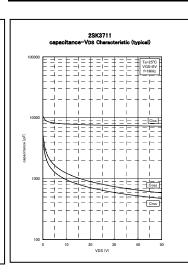


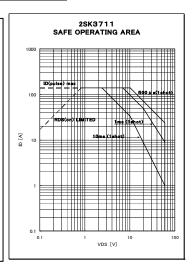


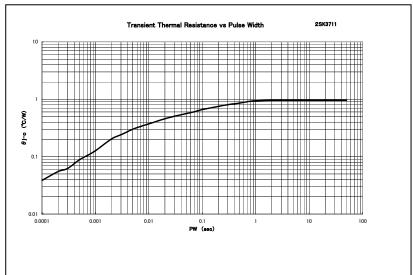
December 2005

## Characteristic Curves (Tc=25°C)











December 2005

Fig.1 Unclamped Inductive Test Method

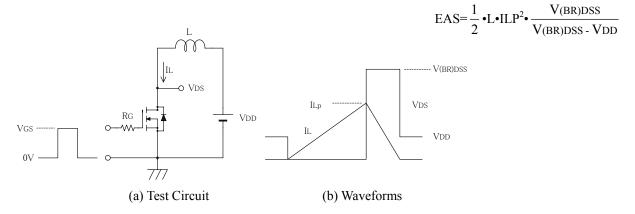
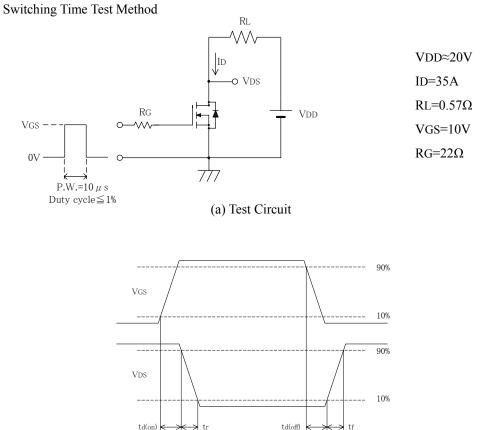


Fig.2



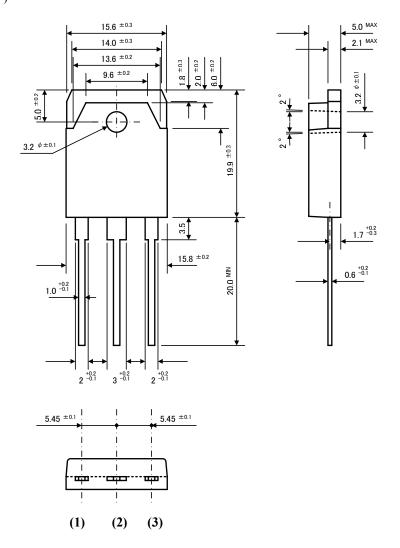
(b) Waveforms



December 2005

## **External Dimensions**

MT100 (TO3P)



Mass: Approx. 6.0g

- (1) Gate
- (2) Drain (Back Side)
- (3) Source



December 2005

## <Worldwide Contacts>

## **Asia Pacific**

## **China**

#### Sanken Electric Hong Kong Co., Ltd.

Suite 1026 Ocean Centre, Canton Road, Tsimshatsui, Kowloon, Hong Kong

Tel: 852-2735-5262 Fax: 852-2735-5494

## Sanken Electric (Shanghai) Co., Ltd.

Room3202, Maxdo Centre, Xingyi Road 8, Changning district, Shanghai, China

Tel: 86-21-5208-1177 Fax: 86-21-5208-1757

#### Taiwan Sanken Electric Co., Ltd.

Room 1801, 18th Floor, 88 Jung Shiau East Road, Sec. 2, Taipei 100, Taiwan R.O.C.

Tel: 886-2-2356-8161 Fax: 886-2-2356-8261

#### India

#### Saket Devices Pvt. Ltd.

Office No.13, First Floor, Bandal - Dhankude Plaza, Near PMT Depot, Paud Road, Kothrud, Pune - 411 038, India

Tel: 91-20-5621-2340 91-20-2528-5449 Fax: 91-20-2528-5459

#### Japan

#### Sanken Electric Co., Ltd. Overseas Sales Headquaters

Metropolitan Plaza Bldg. 1-11-1 Nishi-Ikebukuro, Toshima-ku, Tokyo 171-0021, Japan

Tel: 81-3-3986-6164 Fax: 81-3-3986-8637

#### **Korea**

#### Sanken Electric Korea Co., Ltd.

Mirae Asset Life Bldg. 6F, 168 Kongduk-dong, Mapo-ku, Seoul, 121-705, Korea

Tel: 82-2-714-3700 Fax: 82-2-3272-2145

## **Singapore**

## Sanken Electric Singapore Pte. Ltd.

150 Beach Road, #14-03 The Gateway West, Singapore 189720

Tel: 65-6291-4755 Fax: 65-6297-1744



December 2005

## **Europe**

## **United Kingdom**

## Sanken Power Systems (UK) Limited

Pencoed Technology Park, Pencoed, Bridgend CF35 5HY. UK

Tel: 44-1656-869-100 Fax: 44-1656-869-162

## **North America**

## **United States**

## Allegro MicroSystems, Inc.

115 Northeast Cutoff, Worcester, Massachusetts 01606, U.S.A.

Tel: 1-508-853-5000 Fax: 1-508-853-3353

## Allegro MicroSystems, Inc. (Southern California)

14 Hughes Street, Suite B105, Irvine, CA 92618

Tel: 1-949-460-2003 Fax: 1-949-460-7837



December 2005

## **CAUTION / WARNING**

- •The information in this publication has been carefully checked and is believed to be accurate; however, no responsibility is assumed for inaccuracies.
- Sanken reserves the right to make changes without further notice to any products herein in the interest of improvements in the performance, reliability, or manufacturability of its products.
- Before placing an order, Sanken advises its customers to obtain the latest version of the relevant information to verify that the information being relied upon is current.
- Application and operation examples described in this catalog are quoted for the sole purpose of reference for the use of the products herein and Sanken can assume no responsibility for any infringement of industrial property rights, intellectual property rights or any other rights of Sanken or any third party which may result from its use.
- When using the products herein, the applicability and suitability of such products for the intended purpose or object shall be reviewed at the users' responsibility.
- Although Sanken undertakes to enhance the quality and reliability of its products, the occurrence of failure nd defect of semiconductor products at a certain rate is inevitable. Users of Sanken products are requested to take, at their own risk, preventative measures including safety design of the equipment or systems against any possible injury, death, fires or damages to the society due to device failure or malfunction.
- Sanken products listed in this catalog are designed and intended for the use as components in general purpose electronic equipment or apparatus (home appliances, office equipment, telecommunication equipment, measuring equipment, etc.). Before placing an order, the user's written consent to the specifications is requested.
- When considering the use of Sanken products in the applications where higher reliability is required (transportation equipment and its control systems, traffic signal control systems or equipment, fire/crime alarm systems, various safety devices, etc.), please contact your nearest Sanken sales representative to discuss and obtain written confirmation of your specifications. The use of Sanken products without the written consent of Sanken in the applications where extremely high reliability is required (aerospace equipment, nuclear power control systems, life support systems, etc.) is strictly prohibited.
- Anti radioactive ray design is not considered for the products listed herein.
- This publication shall not be reproduced in whole or in part without prior written approval from Sanken.
- This is notification that you, as purchaser of the products/technology, are not allowed to perform any of the following:
- 1. Resell or retransfer these products/technology to any party intending to disturb international peace and security.
- 2. Use these products/technology yourself for activities disturbing international peace and security.
- 3. Allow any other party to use these products/technology for activities disturbing international peace and security. Also, as purchaser of these products/technology, you agree to follow the procedures for the export or transfer of these products/technology, under the Foreign Exchange and Foreign Trade Law, when you export or transfer the products/technology abroad.